



Questions? 1-800-969-7424 info@stortrack.com www.stortrack.com



Table of Contents

Market Snapshot · · · · · · · · · · · · · · · · · · ·
Overall Market Supply Metrics · · · · · · · · · · · · · · · · · · ·
Size of Market per Store · · · · · · · · · · · · · · · · · · ·
12 Month Trailing Average Rate History · · · · · · · · · · · · · · · · · · ·
10x10 Reg · · · · · · · · · · · · · · · · · · ·
Average Unit Type Rates · · · · 1
Average Rates History · · · · · 1
All Units Without Parking · · · · · 1
10x10 Reg1
10x10 CC · · · · · 1
All Stores List · · · · · 1

Executive Summary

Market: North Las Vegas, NV

Market Type: City

Comparisons are made with: Nevada State Total and Averages

Market Snapshot

The Market Snapshot is a one-look overview of the market.

	This Market	State
Net Rentable Sq Ft	2,100,359	33,339,367
Sq Ft per Capita		
2020 Sq Ft per Capita	8.49	10.93
• 2023 Sq Ft per Capita	8.09	10.54
• 2025 Sq Ft per Capita	7.84	10.25
Sq Ft per Household	27.56	29.29
Total Stores	32	547
• REITS	11	141
Mid Ops	17	202
Small Ops	4	204
New Developments	11	35
Sq Ft of Developments	1,224,057	3,057,418
Stores opened within the last year	1	16
Demographics		
• 2020 Population	247,248	3,049,900
2023 Population	259,670 (+5.02% change)	3,161,831 (+0.04% change)
2025 Population	267,951 (+8.37% change)	3,251,188 (+7.38% change)
Households	76,223	1,138,350
Rental Households	30,630	485,147

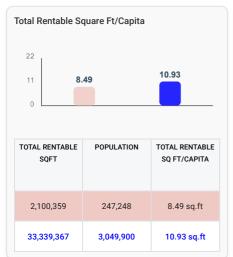
Market Snapshot Continued

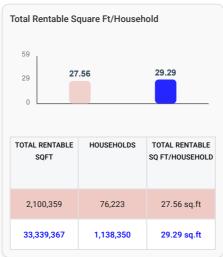
	This Market	State
Rental Households Percentage	40.18%	42.93%
Median Household Income	\$60,972	\$62,043
Average Rate Per Square Feet		
All Units without Parking	\$1.53	N/A
All Units with Parking	\$1.49	\$1.4
Regular Units	\$1.33	\$1.19
Climate Controlled Units	\$1.65	\$1.64
Only Parking	\$0.48	\$0.49
Rate Trend (12 months)	-5.1%	-6.27%
Units Not Advertised	0%	9%
Market Including Known Developments		
Net Rentable Sq Ft	3,324,416	36,396,785
Sq Ft per Capita		
2020 Sq Ft per Capita	13.45	11.93
2023 Sq Ft per Capita	12.8	11.51
2025 Sq Ft per Capita	12.41	11.19
Sq Ft per Household	43.61	31.97
Total Stores	43	582
• REITS	14	150
REITS Mid Ops	14	205

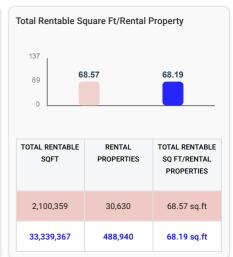
Overall Market Supply Metrics

Analysis of supply metrics in the market. A side-by-side bar chart comparison, shows the Market's Total Rentable Square Footage per Capita, Total Rentable Square Footage per Household and Total Rentable Square Footage per Rental Property.

Demographic data based on the U.S. Census Bureau's 2020 American Community Survey.





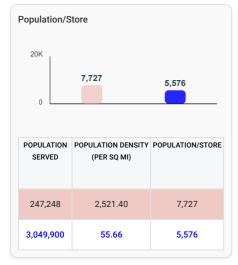


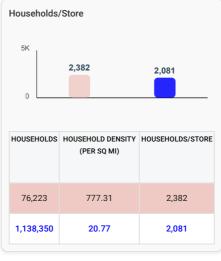
This Market
 Nevada State Total and Averages

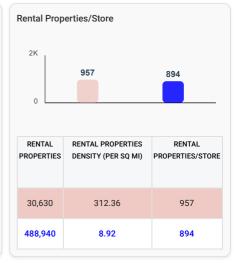
Size of Market per Store

Analysis on the supply of the market against the market's population. A side-by-side bar chart comparison, shows the Market's total Population per Store, Market Households per Store and Rental Properties per Store.

Demographic data based on the U.S. Census Bureau's 2020 American Community Survey.







This Market Nevada State Total and Averages



12 Month Trailing Average Rate History

View 12 month trailing average rates for the past one year.

		ALL UNITS WITHOUT PARKING	ALL UNITS WITH PARKING	ALL REG	ALL CC	ALL PARKING	5X5 REG	5X5 CC	5X10 REG	5X10 CC	10X10 REG	10X10 CC	10X15 REG	10X15 CC	10X20 REG	10X20 CC	10X30 REG	10X30 CC	CAR PARKING	RV PARKING
	: Market ge Price	\$152.15	\$156.25	\$170.57	\$135.73	\$162.87	\$48.80	\$60.78	\$75.28	\$86.55	\$143.28	\$141.45	\$181.84	\$182.68	\$239.66	\$246.49	\$325.02	\$268.67	-	\$162.87
Shield Storage - 4430 Simmons St 4430 Simmons St, North Las Vegas, NV 89031	12 mo. trailing avg.	\$147.59	\$153.50	\$221.55	\$112.05	-	-	\$66.45	-	\$74.30	-	\$133.12	\$171.40	\$173.27	\$276.71	-	-	-	-	-
Crown Self Storage 725 West Washburn Rd, North Las Vegas, NV 89031	12 mo. trailing avg.	\$170.75	\$168.94	\$204.25	\$120.01	\$161.18	\$56.87	\$66.66	-	\$110.03	\$161.12	\$183.33	-	-	\$266.49	-	\$350.72	-	-	\$161.18
Life Storage - North Las Vegas 4280 Revere St, North Las Vegas, NV 89032	12 mo. trailing avg.	\$161.26	\$161.26	\$162.42	\$160.87	-	\$55.14	\$55.75	\$73.41	\$84.13	\$161.08	\$148.89	\$209.45	\$183.41	\$260.67	\$234.69	\$293.74	\$295.56	-	-
Towne Storage 4254 N Martin Luther King Blvd, North Las Vegas, NV 89032	12 mo. trailing avg.	\$221.94	\$231.40	\$281.24	\$187.87	-	\$101.68	\$99.00	\$147.90	\$144.00	\$197.55	\$193.35	\$214.55	\$214.00	\$272.14	\$289.00	\$350.07	-	-	-
702 Storages Nellis 5000 E Gowan Rd, North Las Vegas, NV 89115	12 mo. trailing avg.	\$143.26	\$162.85	\$143.26	-	-	\$39.00	-	\$59.00	-	\$117.10	-	\$140.00	-	\$259.78	-	\$277.66	-	-	-
National Indoor RV Centers 4640 Nexus Way, North Las Vegas, NV 89115	12 mo. trailing avg.	-	-	-	-	-	-	-	-	-	-	-	-	-	-	-	-	-	-	-
Extra Space 2824 E Evans Ave, North Las Vegas, NV 89030	12 mo. trailing avg.	\$80.25	\$88.87	\$72.39	-	\$57.20	\$33.95	-	\$58.77	-	\$81.44	-	\$104.69	-	-	-	\$213.75	-	\$239.00	\$55.62
Fast & Ez Self Storage - North Las Vegas 915 E. Colton Avenue, North Las Vegas, NV 89030	12 mo. trailing avg.	\$79.18	\$79.18	\$79.18	-	-	-	-	\$70.22	-	\$104.31	-	-	-	\$152.00	-	-	-	-	-



12 Month Trailing Average Rate History Continued

		ALL UNITS WITHOUT PARKING	ALL UNITS WITH PARKING	ALL REG	ALL CC	ALL PARKING	5X5 REG	5X5 CC	5X10 REG	5X10 CC	10X10 REG	10X10 CC	10X15 REG	10X15 CC	10X20 REG	10X20 CC	10X30 REG	10X30 CC	CAR PARKING	RV PARKING
All Storage of North Valley 5650 Revere St, North Las Vegas, NV 89031	12 mo. trailing avg.	\$158.85	\$157.21	\$157.45	\$156.52	\$128.13	\$70.32	\$76.85	\$105.47	\$111.41	\$139.59	\$142.96	\$205.64	\$203.17	\$272.34	\$272.86	-	-	-	\$128.13
Public Storage 2435 E Cheyenne Ave, North Las Vegas, NV 89030	12 mo. trailing avg.	\$145.60	\$145.60	\$229.05	\$131.31	-	-	\$62.03	-	\$93.61	\$165.91	\$128.99	-	\$177.89	\$203.14	\$211.68	\$295.53	-	-	-
Towne Storage - Deer Springs 280 E Deer Springs Way, North Las Vegas, NV 89084	12 mo. trailing avg.	\$248.97	\$242.72	\$305.63	\$229.83	-	\$82.19	\$84.00	\$121.28	\$124.00	\$169.32	\$174.00	\$266.64	\$274.00	\$306.98	\$314.00	\$390.56	\$409.00	-	-
Life Storage - North Las Vegas 5714 Ferrell St, North Las Vegas, NV 89031	12 mo. trailing avg.	\$135.17	\$178.19	\$227.52	\$118.94	\$238.83	-	\$40.16	-	\$65.12	-	\$133.20	\$162.20	\$150.30	\$196.21	-	-	\$343.00	-	\$238.83
Extra Space 3155 W Ann Rd, North Las Vegas, NV 89031	12 mo. trailing avg.	\$142.20	\$168.64	\$163.15	\$135.03	\$148.50	-	\$51.74	-	\$76.58	-	\$118.27	-	\$185.75	-	\$236.72	\$320.16	-	\$416.00	\$145.49
SmartStop Self Storage - 2555 W Centennial Pkwy 2555 W Centennial Pkwy, North Las Vegas, NV 89084	12 mo. trailing avg.	\$134.61	\$136.03	\$299.95	\$118.57	-	-	\$66.34	-	\$80.51	-	\$119.43	\$175.55	\$157.53	\$171.71	\$228.41	\$316.98	-	-	-
A-able Mini Storage 4424 San Mateo St, North Las Vegas, NV 89031	12 mo. trailing avg.	\$96.99	\$100.15	\$88.58	\$112.30	\$111.26	\$32.85	\$40.48	\$66.12	-	-	\$111.42	\$149.70	\$133.94	\$181.85	\$173.33	-	\$323.03	-	\$111.26
U-Haul Moving & Storage at West Craig Rd 160 W Craig Rd, North Las Vegas, NV 89032	12 mo. trailing avg.	\$131.74	\$131.74	\$122.14	\$135.95		\$89.95	\$94.95	\$110.65	\$116.06	\$162.58	\$168.13	\$212.28	\$222.30		-	-	-		-
U-Haul Moving & Storage of Tule Springs 6751 N 5th St, North Las Vegas, NV 89084	12 mo. trailing avg.	\$177.77	\$231.49	\$265.67	\$195.41	\$498.15	\$64.95	\$69.95	\$94.95	\$99.95	\$174.95	\$184.95	\$264.95	\$274.95	-	\$364.95	-	-	\$244.95	\$504.95



12 Month Trailing Average Rate History Continued

		ALL UNITS WITHOUT PARKING	ALL UNITS WITH PARKING	ALL REG	ALL CC	ALL PARKING	5X5 REG	5X5 CC	5X10 REG	5X10 CC	10X10 REG	10X10 CC	10X15 REG	10X15 CC	10X20 REG	10X20 CC	10X30 REG	10X30 CC	CAR PARKING	RV PARKING
StorAmerica - North Las Vegas 4031 W Craig Road, North Las Vegas, NV 89032	12 mo. trailing avg.	\$103.99	\$117.14	\$113.45	\$94.52	-	\$31.89	\$32.55	\$53.68	\$54.08	\$107.21	\$83.45	\$119.80	\$107.68	\$145.73	\$113.14	\$222.38	\$176.23	-	-
CubeSmart Self Storage of North Las Vegas 787 E Centennial Pkwy, North Las Vegas, NV 89081	12 mo. trailing avg.	\$133.99	\$146.73	\$147.70	\$112.15	-	\$64.28	\$52.41	\$72.93	\$72.70	\$119.01	\$115.81	\$152.44	\$155.98	\$184.73	\$208.31	\$258.07	-	-	-
CubeSmart Self Storage of North Las Vegas 4515 W Ann Rd, North Las Vegas, NV 89031	12 mo. trailing avg.	\$128.14	\$135.39	\$143.49	\$103.91	-	\$52.17	\$51.26	\$68.42	\$72.74	\$118.27	\$121.88	\$173.28	\$184.87	\$193.34	-	\$277.82	-	-	-
Nevada Wine Storage 2820 N Commerce St, North Las Vegas, NV 89030	12 mo. trailing avg.	-	-	-	-	-	-	-	-	-	-	-	-	-	-	-	-	-	-	-
Life Storage - North Las Vegas 4480 Berg St, North Las Vegas, NV 89081	mo. trailing avg.	\$152.42	\$154.03	\$231.70	\$130.02	-	-	\$56.68	-	\$92.74	-	\$109.12	\$160.44	\$149.60	\$222.00	\$211.96	\$314.46	\$305.00	-	-
AAA Storage - NV 2647 N Las Vegas Blvd c, North Las Vegas, NV 89030	12 mo. trailing avg.	\$172.50	\$178.05	\$178.07	-	\$189.00	-	-	\$85.00	-	\$140.00	-	\$185.00	-	\$280.00	-	-	-	\$189.00	\$189.00
U-Haul Moving & Storage at W Lake Mead Blvd 3083 W Lake Mead Blvd, North Las Vegas, NV 89032	12 mo. trailing avg.	\$132.73	\$132.73	\$157.58	\$125.51	-	\$74.52	\$81.78	\$99.95	\$106.41	\$144.79	\$151.06	\$169.48	\$176.25	\$194.95	-	\$249.95	-	-	-
StorageOne Craig & 5th 4500 N 5th St, North Las Vegas, NV 89031	12 mo. trailing avg.	\$214.90	\$207.81	\$281.12	\$175.17	-	-	\$82.14	-	\$117.51	\$209.00	\$167.10	-	\$210.07	\$287.84	\$299.00	\$346.52	-	-	-
U-Haul Moving & Storage of N Las Vegas 2671 N Las Vegas Blvd, North Las Vegas, NV 89030	12 mo. trailing avg.	\$149.04	\$149.04	\$175.20	\$142.82	-	-	\$77.28	-	\$112.47	\$136.16	\$143.21	\$204.17	\$213.01	-	\$284.95	-	-	-	-



12 Month Trailing Average Rate History Continued

		ALL UNITS WITHOUT PARKING	ALL UNITS WITH PARKING	ALL REG	ALL CC	ALL PARKING	5X5 REG	5X5 CC	5X10 REG	5X10 CC	10X10 REG	10X10 CC	10X15 REG	10X15 CC	10X20 REG	10X20 CC	10X30 REG	10X30 CC	CAR PARKING	RV PARKING
StorageOne Centennial and Losee 6470 Losee Rd, North Las Vegas, NV 89086	12 mo. trailing avg.	\$183.37	\$183.37	\$279.00	\$162.60	-	-	\$89.00	-	\$119.00	-	\$159.00	-	\$219.00	\$279.00	\$269.00	-	-	-	-
Dollar Self Storage-North Las Vegas 455 West Centennial Pkwy, North Las Vegas, NV 89084	12 mo. trailing avg.	\$159.86	\$159.86	\$177.22	\$139.02	-	\$46.27	\$49.01	\$83.19	\$92.97	\$151.38	\$130.89	\$186.06	\$176.87	\$258.61	\$245.38	\$337.81	-	-	-
Fast & Ez Self Storage - North Las Vegas 4623 N Lamb Blvd, North Las Vegas, NV 89115	12 mo. trailing avg.	\$76.99	\$89.44	\$89.43	-	\$108.83	\$53.13	-	\$69.60	-	\$111.17	-	\$135.00	-	\$155.00	-	-	-	\$100.00	\$108.98
Shield Storage - 4680 W Craig Rd 4680 W Craig Rd, North Las Vegas, NV 89032	12 mo. trailing avg.	\$159.21	\$164.86	\$202.94	\$123.42	-	-	\$47.69	\$80.44	\$72.81	\$140.27	\$130.42	\$187.89	\$170.39	\$230.27	\$201.22	\$380.91	-	-	-
CubeSmart Self Storage of North Las Vegas 2480 W Craig Rd, North Las Vegas, NV 89032	12 mo. trailing avg.	\$113.22	\$118.31	\$135.85	\$88.37	-	-	\$43.78	\$65.06	\$68.86	\$112.36	\$109.11	\$148.57	\$149.86	\$179.83	-	\$253.57	-	-	-
Life Storage - North Las Vegas 4475 W Rome Blvd, North Las Vegas, NV 89084	12 mo. trailing avg.	\$169.27	\$171.59	\$244.39	\$158.42	\$167.84	\$50.50	\$50.08	\$83.94	\$86.94	\$153.06	\$178.20	\$151.50	\$234.62	-	\$245.28	\$336.32	-	-	\$167.84



12 Month Trailing Average Rate History Continued

Specific Unit - 10x10 Reg (Premium, Any Floor)

		SEP 2022	OCT 2022	NOV 2022	DEC 2022	JAN 2023	FEB 2023	MAR 2023	APR 2023	MAY 2023	JUN 2023	JUL 2023	AUG 2023
Curren	t Market Average Price	\$159.56	\$156.91	\$153.97	\$151.59	\$148.76	\$146.07	\$143.74	\$141.52	\$140.64	\$139.56	\$138.37	\$137.84
CubeSmart Self Storage of North Las Vegas 4515 W Ann Rd, North Las Vegas, NV 89031	12 mo. trailing avg.	\$165.64	\$160.35	\$154.15	\$146.71	\$139.82	\$134.08	\$128.51	\$123.59	\$121.55	\$119.68	\$118.50	\$118.27
Nevada Wine Storage 2820 N Commerce St, North Las Vegas, NV 89030	12 mo. trailing avg.	-	-	-	-	-	-	-	-	-	-	-	-
Life Storage - North Las Vegas 4480 Berg St, North Las Vegas, NV 89081	12 mo. trailing avg.	-	-	-	-	-	-	-	-	-	-	-	-
CubeSmart Self Storage of North Las Vegas 787 E Centennial Pkwy, North Las Vegas, NV 89081	12 mo. trailing avg.	\$174.83	\$169.08	\$162.11	\$153.40	\$147.20	\$142.76	\$138.08	\$132.76	\$127.67	\$122.97	\$119.25	\$119.01
U-Haul Moving & Storage of N Las Vegas 2671 N Las Vegas Blvd, North Las Vegas, NV 89030	12 mo. trailing avg.	\$129.95	\$129.95	\$129.95	\$129.95	\$129.95	\$129.95	\$130.44	\$130.77	\$131.08	\$131.62	\$133.65	\$136.16
Dollar Self Storage-North Las Vegas 455 West Centennial Pkwy, North Las Vegas, NV 89084	12 mo. trailing avg.	\$150.05	\$150.00	\$150.00	\$150.00	\$150.00	\$150.30	\$151.38	\$151.38	\$151.38	\$151.38	\$151.38	\$151.38
StorageOne Centennial and Losee 6470 Losee Rd, North Las Vegas, NV 89086	12 mo. trailing avg.	-	-	-	-	-	-	-	-	-	-	-	-
Extra Space 3155 W Ann Rd, North Las Vegas, NV 89031	12 mo. trailing avg.	-	-	-	-	-	-	-	-	-	-	-	-
SmartStop Self Storage - 2555 W Centennial Pkwy 2555 W Centennial Pkwy, North Las Vegas, NV 89084	12 mo. trailing avg.	\$109.00	\$109.00	-	-	-	-	-	-	-	-	-	-
Shield Storage - 4680 W Craig Rd 4680 W Craig Rd, North Las Vegas, NV 89032	12 mo. trailing avg.	-	-	-	-	\$135.33	\$129.84	\$130.61	\$132.58	\$132.63	\$134.69	\$136.87	\$140.27
Fast & Ez Self Storage - North Las Vegas 4623 N Lamb Blvd, North Las Vegas, NV 89115	12 mo. trailing avg.	\$105.00	\$105.00	\$110.26	\$111.94	\$113.30	\$112.82	\$112.37	\$111.71	\$111.40	\$111.28	\$111.06	\$111.17
Towne Storage - Deer Springs 280 E Deer Springs Way, North Las Vegas, NV 89084	12 mo. trailing avg.	-	-	-	-	-	-	-	\$161.80	\$167.95	\$169.32	\$169.32	\$169.32
Life Storage - North Las Vegas 5714 Ferrell St, North Las Vegas, NV 89031	12 mo. trailing avg.	\$154.00	\$154.00	\$154.00	\$154.00	\$154.00	\$154.00	-	-	-	-	-	-
Shield Storage - 4430 Simmons St 4430 Simmons St, North Las Vegas, NV 89031	12 mo. trailing avg.	-	-	-	-	-	-	-	-	-	-	-	-
Crown Self Storage 725 West Washburn Rd, North Las Vegas, NV 89031	12 mo. trailing avg.	\$159.87	\$161.34	\$162.91	\$164.28	\$165.66	\$167.23	\$168.35	\$168.83	\$167.88	\$166.69	\$164.10	\$161.12
All Storage of North Valley 5650 Revere St, North Las Vegas, NV 89031	12 mo. trailing avg.	-	-	-	\$156.19	\$146.89	\$142.91	\$139.13	\$138.77	\$138.43	\$138.50	\$138.65	\$139.59



12 Month Trailing Average Rate History Continued

Specific Unit - 10x10 Reg (Premium, Any Floor)

		SEP 2022	OCT 2022	NOV 2022	DEC 2022	JAN 2023	FEB 2023	MAR 2023	APR 2023	MAY 2023	JUN 2023	JUL 2023	AUG 2023
Public Storage													
2435 E Cheyenne Ave, North Las Vegas, NV 89030	12 mo. trailing avg.	\$176.60	\$176.60	\$177.42	\$177.42	\$177.42	\$178.95	\$178.95	\$177.30	\$179.62	\$179.62	\$172.88	\$165.91
U-Haul Moving & Storage of Tule Springs 6751 N 5th St, North Las Vegas, NV 89084	12 mo. trailing avg.	\$174.95	\$174.95	\$174.95	\$174.95	\$174.95	\$174.95	\$174.95	\$174.95	\$174.95	\$174.95	\$174.95	\$174.95
StorAmerica - North Las Vegas 4031 W Craig Road, North Las Vegas, NV 89032	12 mo. trailing avg.	-	-	-	-	\$109.00	\$109.00	\$109.00	\$109.00	\$109.00	\$106.71	\$106.92	\$107.21
U-Haul Moving & Storage at West Craig Rd 160 W Craig Rd, North Las Vegas, NV 89032	12 mo. trailing avg.	\$157.36	\$157.78	\$158.28	\$158.47	\$158.95	\$159.71	\$159.84	\$159.85	\$159.86	\$160.89	\$161.46	\$162.58
CubeSmart Self Storage of North Las Vegas 2480 W Craig Rd, North Las Vegas, NV 89032	12 mo. trailing avg.	\$177.30	\$170.80	\$164.20	\$156.28	\$146.58	\$138.40	\$129.55	\$122.76	\$119.38	\$117.41	\$114.02	\$112.36
AAA Storage - NV 2647 N Las Vegas Blvd c, North Las Vegas, NV 89030	12 mo. trailing avg.	\$140.00	\$140.00	\$140.00	\$140.00	\$140.00	\$140.00	\$140.00	\$140.00	\$140.00	\$140.00	\$140.00	\$140.00
U-Haul Moving & Storage at W Lake Mead Blvd 3083 W Lake Mead Blvd, North Las Vegas, NV 89032	12 mo. trailing avg.	\$139.95	\$142.95	\$143.84	\$144.47	\$144.67	\$144.67	\$144.69	\$144.73	\$144.75	\$144.75	\$144.78	\$144.79
StorageOne Craig & 5th 4500 N 5th St, North Las Vegas, NV 89031	12 mo. trailing avg.	\$206.53	\$207.80	\$209.04	\$209.33	\$209.33	\$209.00	\$209.00	\$209.00	\$209.00	\$209.00	\$209.00	\$209.00
A-able Mini Storage 4424 San Mateo St, North Las Vegas, NV 89031	12 mo. trailing avg.	-	-	-	-	-	-	-	-	-	-	-	-
Towne Storage 4254 N Martin Luther King Blvd, North Las Vegas, NV 89032	12 mo. trailing avg.	\$144.00	\$144.00	\$144.00	\$144.00	\$144.00	\$144.00	\$144.00	\$144.00	\$157.92	\$166.25	\$175.97	\$197.55
702 Storages Nellis 5000 E Gowan Rd, North Las Vegas, NV 89115	12 mo. trailing avg.	\$134.62	\$127.39	\$123.76	\$126.46	\$126.63	\$124.74	\$123.14	\$121.97	\$120.96	\$120.16	\$119.07	\$117.10
National Indoor RV Centers 4640 Nexus Way, North Las Vegas, NV 89115	12 mo. trailing avg.	-	-	-	-	-	-	-	-	-	-	-	-
Life Storage - North Las Vegas 4280 Revere St, North Las Vegas, NV 89032	12 mo. trailing avg.	\$180.73	\$172.33	\$170.29	\$170.29	\$168.77	\$162.98	\$149.92	\$152.01	\$156.25	\$160.40	\$161.79	\$161.08
Extra Space 2824 E Evans Ave, North Las Vegas, NV 89030	12 mo. trailing avg.	\$118.34	\$112.68	\$108.08	\$102.78	\$96.61	\$92.58	\$90.94	\$88.89	\$85.62	\$83.60	\$83.07	\$81.44
Fast & Ez Self Storage - North Las Vegas 915 E. Colton Avenue, North Las Vegas, NV 89030	12 mo. trailing avg.	\$110.14	\$108.75	\$108.31	\$108.31	\$108.31	\$108.31	\$108.31	\$106.04	\$105.71	\$104.58	\$104.31	\$104.31
Life Storage - North Las Vegas 4475 W Rome Blvd, North Las Vegas, NV 89084	12 mo. trailing avg.	\$160.14	\$160.14	\$154.93	\$156.34	\$152.17	\$155.14	\$153.35	\$153.35	\$153.35	\$153.35	\$152.71	\$153.06

Average Unit Type Rates

Comparison of each of the most common unit types and the average Advertised Online rate for each.

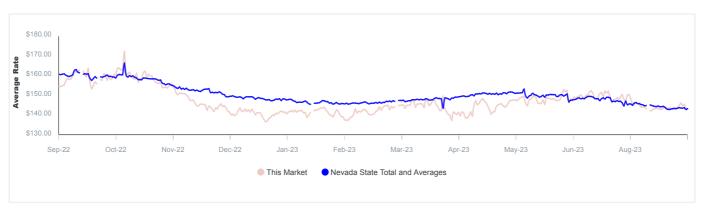
ALL UNITS WITHOUT PARKING	ALL UNITS WITH PARKING	ALL PARKING	ALL REG	ALL CC	5X5 REG	5X5 CC	5X10 REG	5X10 CC	10X10 REG	10X10 CC	10X15 REG	10X15 CC	10X20 REG	10X20 CC	10X30 REG	10X30 CC	CAR PARKING	RV PARKING
\$143.01	\$144.42	\$180.79	\$165.75	\$130.68	\$47.17	\$60.11	\$73.24	\$90.29	\$134.69	\$130.50	\$173.83	\$182.35	\$236.55	\$243.58	\$325.02	\$268.67	N/A	\$180.79
\$143.04	\$145.53	\$175.66	\$154.64	\$135.18	\$56.79	\$61.38	\$80.06	\$89.86	\$126.99	\$136.69	\$163.90	\$183.88	\$196.30	\$236.16	\$296.41	\$358.92	\$162.38	\$176.39

This Market
 Nevada State Total and Averages

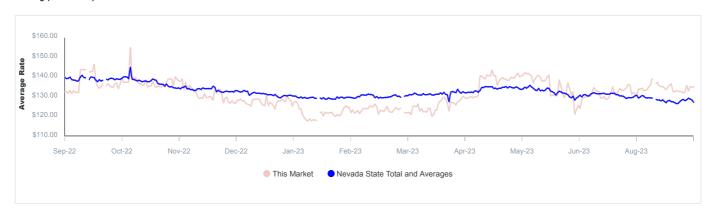
Average Rates History

Historical graphs showing the average rate over the past 12 months for each of the most common unit types.

All Units Without Parking (Last 1 Year)

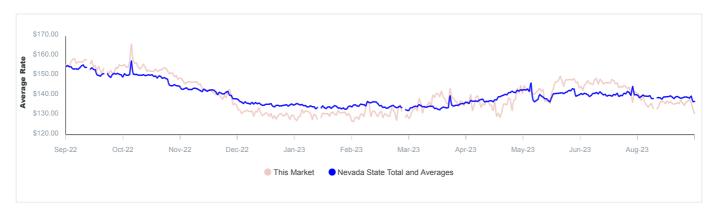


10x10 Reg (Last 1 Year)



Average Rates History Continued

10x10 CC (Last 1 Year)



All Stores List

Profile information on every store in the market. Store profile information includes the Store Name, Store Address, Total Rentable Square Footage, Year Opened, Company owner and/or Operating Company, Rate Volatility over the past 30 days.

Total Square Feet values displayed here are obtained from public sources, including city and county property records. When this information is unavailable, StorTrack uses mapping tools or internal models to estimate the size of the property - such properties have an asterisk (*) next to their Total Square Feet value.

How is Rentable Square Feet (RSF) calculated for each property?

RSF is 95% of TSF if the property has 1 floor | RSF is 85% of TSF if the property has 2 floors | RSF is 75% of TSF if the property has 3 or more floors | RSF is 95% of TSF if the property has an unknown number of floors

The class type is a proprietary store classification system. Facilities are categorized based on data concerning rental rates, population, median household income and more.

Rate avai	lable for this u	init type	,	Rate not ava	ilable for this	unit type		Rate pre	eviously availa	ble, but not cur	rrently adverti	sed	
Monday -	2647 N Las	rage - NV 0.7 s Vegas Blvd c, I 12:00 AN		as, NV 89030	Drive Distance Drive Time Total Square F Rentable Squa Class Type Store Type Rate Volatility	Feet are Footage	4.0: 49,! 47,0 B	7 miles 3 minutes 566 sqft 087 sqft f Storage and F	Parking		n Media	ecard	31/100 6/11 5/35 0/15 0/14 20/25
5x5 Reg	5x5 CC	5x10 Reg	5x10 CC	10x10 Reg	10x10 CC	10x15 Reg	10x15 CC	10x20 Reg	10x20 CC	10x30 Reg	10x30 CC	Car Parking	RV Parkin
×	×	~	×	~	×	~	×	~	×	×	×	30	~
Monday - Friday Saturday Sunday	0.82 mile	07:00 AM 07:00 AM	_	-	Drive Distance Drive Time Total Square F Rentable Squa Class Type Store Type Rate Volatility	Feet are Footage	3.7 97,! 92,6 A	4 miles minutes 559 sqft 581 sqft f Storage			n Media	ecard	39/100 6/11 5/35 0/15 7/14 21/25
5x5 Reg	5x5 CC	5x10 Reg	5x10 CC	10x10 Reg	10x10 CC	10x15 Reg	10x15 CC	10x20 Reg	10x20 CC	10x30 Reg	10x30 CC	Car Parking	RV Parkin
K		×		8		~	~	×	~	×	×	×	×



		nit type	^	Rate not ava	ilable for this u	nit type		Rate pre	viously availa	ble, but not cur	rentiy advertis	ea	
Monday - Saturday Sunday	2824 E Evar		os Vegas, NV 89 - 06:00 PM - 05:30 PM	9030	Drive Distance Drive Time Total Square Fe Rentable Squar Class Type Store Type Rate Volatility		4.36 63,0 59,9 B	miles 5 minutes 075 sqft 021 sqft 5 Storage and F	Parking	Mark Contac Paid Sc Search Social Websit	earch Media	ecard	62/100 8/11 15/35 7/15 7/14 25/25
5x5 Reg	5x5 CC	5x10 Reg	5x10 CC	10x10 Reg	10x10 CC	10x15 Reg	10x15 CC	10x20 Reg	10x20 CC	10x30 Reg	10x30 CC	Car Parking	RV Parking
30	×	Ø	×	~	×	~	×	×	×	~	×	Ø	~
Monday - Saturday -	2435 E Che Friday			V 89030	Drive Distance Drive Time Total Square Fe Rentable Squar Class Type Store Type Rate Volatility		5.3 103 87,7 A	4 miles minutes ,267 sqft 776 sqft		Mark Contac Paid Se Search Social Websit	earch Media	ecard	53/100 8/11 11/35 2/15 8/14 24/25
5x5 Reg	5x5 CC	5x10 Reg	5x10 CC	10x10 Reg	10x10 CC	10x15 Reg	10x15 CC	10x20 Reg	10x20 CC	10x30 Reg	10x30 CC	Car Parking	RV Parking
×	~	×	Ø	Ø	~	×	~	Ø	~	Ø	×	×	×
Monday - Wednesday Thursday Friday Saturday -	Tuesday ay	Closed 09:00 AM Closed 09:00 AM	- 12:00 PM	. 03000	Drive Time Total Square Fe Rentable Squar Class Type Store Type Rate Volatility		7,32 6,96 B	5 minutes 27 sqft 50 sqft e Storage		Contac Paid Se Search Social Websit	earch Media		3/11 0/35 0/15 0/14 8/25
	- Sunday	Closed			rate volutility		0%						
5x5 Reg	- Sunday 5x5 CC	Closed 5x10 Reg	5x10 CC	10x10 Reg	10x10 CC	10x15 Reg	0% 10x15 CC	10x20 Reg	10x20 CC	10x30 Reg	10x30 CC	Car Parking	
				10x10 Reg		10x15 Reg		10x20 Reg	10x20 CC			Car Parking	
X Monday - Sunday	5x5 CC x Fast & Ez 1.65 miles 915 E. Colto	5x10 Reg X Self Storage on Avenue, North	5x10 CC x e - North La	x s Vegas	10x10 CC	×	2.5° 7.6° 29,9 22,7° C			10x30 Reg	10x30 CC × eting Score tability earch Media	×	RV Parking
Monday - Sunday	5x5 CC x Fast & Ez 1.65 miles 915 E. Colto	5x10 Reg x Self Storage on Avenue, North 09:00 AM	5x10 CC x e - North La h Las Vegas, N	x s Vegas	Drive Distance Drive Time Total Square Fr Rentable Squar Class Type Store Type	× eet re Footage	2.5° 7.63 29,9 22,1° C Self	X I miles 3 minutes 522 sqft 141 sqft		X Mark Contac Paid Sc Search Social	10x30 CC × eting Score tability earch Media	×	21/100 3/11 5/35 0/15 2/14 11/25
× Monday -	5x5 CC X Fast & Ez 1.65 miles 915 E. Colto Saturday	5x10 Reg X 2 Self Storage on Avenue, North 09:00 AM Closed	5x10 CC x e - North La h Las Vegas, N - 05:00 PM	s Vegas	Drive Distance Drive Time Total Square Fe Rentable Squar Class Type Store Type Rate Volatility	× eet re Footage	2.5° 7.63 29,9 22,1° C Selft 0%	X I miles B minutes 522 sqft 141 sqft	×	X Mark Contac Paid St Search Social Websit	10x30 CC × eting Score stability earch Media e	×	RV Parking x 21/100 3/11 5/35 0/15 2/14
Monday - Sunday	5x5 CC X Fast & Ez 1.65 miles 915 E. Colto Saturday 5x5 CC X Life Stora 4480 Berg S	5x10 Reg x 2 Self Storage on Avenue, North 09:00 AM Closed 5x10 Reg	5x10 CC x e - North La h Las Vegas, N - 05:00 PM 5x10 CC x as Vegas 2.	x S Vegas V 89030 10x10 Reg	Drive Distance Drive Time Total Square Fe Rentable Squar Class Type Store Type Rate Volatility 10x10 CC	x eet re Footage 10x15 Reg x	10x15 CC x 2.5' 7.63 29,9 22,7 C Selfi 0% 10x15 CC x 4.5' 10.6 60,6 B	x I miles B minutes S22 sqft 141 sqft Storage 10x20 Reg x 7 miles 23 minutes 106 sqft 1059 sqft S50 sqft	10x20 CC	X Mark Contac Paid Sr Search Social Websit 10x30 Reg x	eting Score tability earch Media e 10x30 CC x teting Score tability earch Media Media	× Car Parking ×	21/100 3/11 5/35 0/15 2/14 11/25
Monday - Sunday Sx5 Reg Monday - Saturday	5x5 CC X Fast & Ez 1.65 miles 915 E. Colto Saturday 5x5 CC X Life Stora 4480 Berg S	5x10 Reg x 2 Self Storage on Avenue, Nortl 09:00 AM Closed 5x10 Reg 4x2 5x10 Reg 09:00 AM 09:00 AM 09:00 AM 09:00 AM	5x10 CC x e - North La h Las Vegas, N - 05:00 PM 5x10 CC x as Vegas 2. gas, NV 89081 - 06:00 PM	x S Vegas V 89030 10x10 Reg	Drive Distance Drive Time Total Square Fore Rentable Square Class Type Rate Volatility 10x10 CC X Drive Distance Drive Time Total Square Fore Rentable Square Class Type Store Type Store Type Store Type Total Square Fore Rentable Square Class Type Store Type	x eet re Footage 10x15 Reg x	10x15 CC x 2.55 7.63 29,9 22,7 C Selft 0% 10x15 CC x 4.57 10.3 71,4 60,6 B Selft	x I miles B minutes S22 sqft 141 sqft Storage 10x20 Reg x 7 miles 23 minutes 106 sqft 1059 sqft S50 sqft	10x20 CC	Mark Contac Paid St Search Social Websit 10x30 Reg X Mark Contac Paid St Search Social Social Social Social Social	eting Score tability earch Media e 10x30 CC x teting Score tability earch Media Media	× Car Parking ×	RV Parking x 21/100 3/11 5/35 0/15 2/14 11/25 RV Parking x 48/100 11/11 5/35 4/15 7/14

Rate availa	able for this ur	nit type	×	Rate not ava	ilable for this u	nit type		Rate pre	viously availa	ble, but not cur	rently advertis	sed	
Monday - 1 Friday Saturday Sunday	Rd 3.11 miles 160 W Craig Rd, North L y - Thursday 07:00 07:00 ay 07:00		ving & Storage at West (d, North Las Vegas, NV 89032 07:00 AM - 07:00 PM 07:00 AM - 08:00 PM 07:00 AM - 07:00 PM 09:00 AM - 05:00 PM		Drive Distance Drive Time Total Square Feet Rentable Square Footage Class Type Store Type Rate Volatility		10.: 100 75,; B	10.3 minutes Contactability 100,404 sqft Paid Search 75,303 sqft Search B Social Media Self Storage Website		Search Social Media			39/100 6/11 5/35 0/15 7/14 21/25
5x5 Reg	5x5 CC	5x10 Reg	5x10 CC	10x10 Reg	10x10 CC	10x15 Reg	10x15 CC	10x20 Reg	10x20 CC	10x30 Reg	10x30 CC	Car Parking	RV Parking
Ø	~	Ø	Ø	Ø	Ø	Ø	Ø	×	×	×	×	×	×
Monday - F Saturday Sunday	4500 N 5th St Monday - Friday Saturday		One Craig & 5th 3.14 miles St, North Las Vegas, NV 89031 10:00 AM - 06:00 PM 08:00 AM - 04:00 PM 10:00 AM - 04:00 PM		Drive Distance Drive Time Total Square Feet Rentable Square Footage Class Type Store Type Rate Volatility		10.: 71,7 61,0 A	Self Storage and Parking		Marketing Scorecard Contactability Paid Search Search Social Media Website			49/100 8/11 13/35 0/15 7/14 21/25
5x5 Reg	5x5 CC	5x10 Reg	5x10 CC	10x10 Reg	10x10 CC	10x15 Reg	10x15 CC	10x20 Reg	10x20 CC	10x30 Reg	10x30 CC	Car Parking	RV Parking
×	~	×	~	~	~	×	~	~	~	~	×	×	×
Monday - F Saturday Sunday	4280 Revere	09:00 AM			Drive Distance Drive Time Total Square Fe Rentable Squar Class Type Store Type Rate Volatility		10.4 125 106 A	9 miles 69 minutes 6,466 sqft 6,646 sqft f Storage		Contac Paid Se Search Social Websit	earch Media	ecard	48/100 11/11 5/35 4/15 7/14 21/25
5x5 Reg	5x5 CC	5x10 Reg	5x10 CC	10x10 Reg	10x10 CC	10x15 Reg	10x15 CC	10x20 Reg	10x20 CC	10x30 Reg	10x30 CC	Car Parking	RV Parking
/	~	30	~	Ø	~	Ø	~	Ø	Ø	Ø	~	×	×
Monday - 1 Friday Saturday Sunday	Blvd 3.47 n 3083 W Lak	o7:00 AM 07:00 AM 07:00 AM 07:00 AM			Drive Distance Drive Time Total Square Fe Rentable Squar Class Type Store Type Rate Volatility		10.4 68,6 58,3 B	7 miles 66 minutes 650 sqft 353 sqft f Storage		Marketing Scorecard Contactability Paid Search Search Social Media Website		39/100 6/11 5/35 0/15 7/14 21/25	
5x5 Reg	5x5 CC	5x10 Reg	5x10 CC	10x10 Reg	10x10 CC	10x15 Reg	10x15 CC	10x20 Reg	10x20 CC	10x30 Reg	10x30 CC	Car Parking	RV Parking
Ø	~	Ø	Ø	જ	Ø	Ø	®	®	×	~	×	×	×
No Image		ages Nellis 3 van Rd, North La		9115	Drive Distance Drive Time Total Square Fe Rentable Square Class Type		10.1 38,3 36,4 B	5 miles 7 minutes 315 sqft 400 sqft f Storage		Mark Contac Paid Sc Search Social Websit	earch Media	ecard	26/100 3/11 5/35 0/15 2/14 16/25
Available					Store Type Rate Volatility		0%	otoruge					10/23
Available 5x5 Reg	5x5 CC	5x10 Reg	5x10 CC	10x10 Reg		10x15 Reg		10x20 Reg	10x20 CC	10x30 Reg	10x30 CC	Car Parking	RV Parking

Rate availa	able for this un	it type	×	Rate not ava	ilable for this u	пи туре			viously availal	ole, but not cun	icitily davertio		
No Image Available Monday - F Saturday Sunday	4254 N Mar 89032	Storage 3.57 miles artin Luther King Blvd, North Las Vegas, NV 09:00 AM - 06:00 PM 08:00 AM - 05:00 PM Closed			Drive Distance Drive Time Total Square Fe Rentable Squar Class Type Store Type Rate Volatility		11.2 74,0 62,9 A	Self Storage and Parking		Contac Paid Se Search Social I	Marketing Scorecard Contactability Paid Search Search Social Media Website		
5x5 Reg	5x5 CC	5x10 Reg	5x10 CC	10x10 Reg	10x10 CC	10x15 Reg	10x15 CC	10x20 Reg	10x20 CC	10x30 Reg	10x30 CC	Car Parking	RV Parking
Ø	~	Ø	~	~	~	~	~	~	~	~	×	×	×
M (194, 1-	3.82 miles	niles 3 N Lamb Blvd, North Las Vegas, NV 89115			Drive Distance Drive Time Total Square Fe Rentable Squar Class Type Store Type Rate Volatility	me 10.73 minutes quare Feet 20,517 sqft e Square Footage 19,491 sqft ype B ype Self Storage				Contactability Paid Search Search Social Media			21/100 3/11 5/35 0/15 2/14 11/25
5x5 Reg	5x5 CC	5x10 Reg	5x10 CC	10x10 Reg	10x10 CC	10x15 Reg	10x15 CC	10x20 Reg	10x20 CC	10x30 Reg	10x30 CC	Car Parking	RV Parking
~	×	~	×	Ø	×	~	×	~	×	×	×	Ø	~
Monday - S Sunday			- 05:00 PM - 05:00 PM	NV 89031	Drive Time Total Square Fe Rentable Squar Class Type Store Type Rate Volatility		48,0 45,6 B	22 minutes 176 sqft 172 sqft Storage and F	Parking	Contac Paid Se Search Social I Website	earch Media		5/11 13/35 0/15 2/14 22/25
5x5 Reg	5x5 CC	5x10 Reg	5x10 CC	10x10 Reg	10x10 CC	10x15 Reg	10x15 CC	10x20 Reg	10x20 CC	10x30 Reg	10x30 CC	Car Parking	RV Parking
	Vegas 4.35	g Rd, North Las	_		Drive Distance Drive Time Total Square Fe Rentable Squar		15.3 71,7	miles 33 minutes 114 sqft 28 sqft		Marketing Scorecard Contactability Paid Search Search Social Media Website		64/100 8/11 21/35 6/15	
Friday Saturday Sunday			- 05:00 PM - 03:00 PM		Class Type Store Type Rate Volatility	Ü	Α	Storage and F	arking				7/14 22/25
Saturday Sunday	5x5 CC			10x10 Reg	Store Type	10x15 Reg	A Self	Storage and F	Parking 10x20 CC			Car Parking	22/25
Saturday Sunday 5x5 Reg	5x5 CC	11:00 AM	- 03:00 PM	10x10 Reg	Store Type Rate Volatility	-	A Self 22%	Storage and F		Website	e	Car Parking	22/25
Saturday Sunday 5x5 Reg	Shield Sto	11:00 AM 5x10 Reg x brage - 4430 ons St, North Le 09:00 AM	- 03:00 PM 5x10 CC V 0 Simmons 9	St 4.57 miles	Store Type Rate Volatility 10x10 CC	10x15 Reg	A Self 22% 10x15 CC 6.54 14.1 44,5 42,3 B	Storage and F 10x20 Reg I miles 4 minutes 53 sqft 125 sqft Storage and F	10x20 CC	Website 10x30 Reg	e 10x30 CC × eting Score tability varch Media	×	22/25 RV Parking
Saturday Sunday 5x5 Reg Monday - F Saturday	Shield Sto	11:00 AM 5x10 Reg x prage - 4430 ons St, North La 09:00 AM 09:00 AM	- 03:00 PM 5x10 CC V 0 Simmons Sas Vegas, NV 89 - 06:00 PM	St 4.57 miles	Store Type Rate Volatility 10x10 CC Drive Distance Drive Time Total Square Fe Rentable Squar Class Type Store Type	10x15 Reg	A Self 22% 10x15 CC 6.54 14.1 44,5 42,3 B Self	Storage and F 10x20 Reg I miles 4 minutes 53 sqft 125 sqft Storage and F	10x20 CC	Website 10x30 Reg Mark Contace Paid Se Search Social I	e 10x30 CC × eting Score tability varch Media	×	22/25 RV Parking × 52/100 3/11 17/35 0/15 7/14



Rate avail	able for this ur	nit type	×	Rate not ava	ilable for this u	nit type		Rate pre	viously availal	ble, but not cur	rently advertis	ed	
Monday - S Sunday	5650 Revere	ge of North Ve St, North Las Ve O9:00 AM			Drive Distance Drive Time Total Square Fe Rentable Square Class Type Store Type Rate Volatility		16. 80, 68, B	miles 19 minutes 908 sqft 771 sqft f Storage		Mark Contac Paid Sc Search Social Websit	earch Media	ecard	31/100 6/11 0/35 0/15 1/14 24/25
5x5 Reg	5x5 CC	5x10 Reg	5x10 CC	10x10 Reg	10x10 CC	10x15 Reg	10x15 CC	10x20 Reg	10x20 CC	10x30 Reg	10x30 CC	Car Parking	RV Parking
~	Ø	~	Ø	~	Ø	~	Ø	~	Ø	×	×	×	Ø
No Image Available		rica - North ig Road, North			Drive Distance Drive Time Total Square Fe Rentable Squar Class Type Store Type Rate Volatility		16. 32, 31, B	1 miles 64 minutes 931 sqft * 284 sqft		Contactability Paid Search Search Social Media			42/100 6/11 11/35 0/15 2/14 23/25
5x5 Reg	5x5 CC	5x10 Reg	5x10 CC	10x10 Reg	10x10 CC	10x15 Reg	10x15 CC	10x20 Reg	10x20 CC	10x30 Reg	10x30 CC	Car Parking	RV Parking
~	~	×	×	~	~	~	~	~	~	~	×	×	×
No Image Available	4640 Nexus	Way, North La	s Vegas, NV 89	0115	Drive Distance Drive Time Total Square Fe Rentable Squar Class Type Store Type Rate Volatility		61, 58, B	62 minutes 138 sqft 081 sqft f Storage		Contac Paid So Search Social Websit	earch Media		6/11 0/35 0/15 0/14 10/25
5x5 Reg	5x5 CC	5x10 Reg	5x10 CC	10x10 Reg	10x10 CC	10x15 Reg	10x15 CC	10x20 Reg	10x20 CC	10x30 Reg	10x30 CC	Car Parking	RV Parking
×	×	×	×	×	×	×	×	×	×	×	×	×	×
Friday Saturday Sunday	Vegas 5.3	09:30 AM 08:30 AM	_		Drive Distance Drive Time Total Square Fe Rentable Squar Class Type Store Type Rate Volatility		15. 88, 84, A	2 miles 67 minutes 704 sqft 268 sqft f Storage and F	Parking	Contactability Paid Search Search Social Media			64/100 8/11 24/35 3/15 7/14 22/25
5x5 Reg	5x5 CC	5x10 Reg	5x10 CC	10x10 Reg	10x10 CC	10x15 Reg	10x15 CC	10x20 Reg	10x20 CC	10x30 Reg	10x30 CC	Car Parking	RV Parking
Ø	Ø	~	~	~	Ø	~	Ø	~	Ø	~	×	×	×
No Image Available		ne Centenn Rd, North Las \			Drive Distance Drive Time Total Square Fe Rentable Squar Class Type Store Type Rate Volatility		15. 54, 51, B	8 miles 25 minutes 251 sqft 538 sqft		Mark Contac Paid Se Search Social Websit	earch Media	ecard	46/100 8/11 13/35 0/15 7/14 18/25
5x5 Reg	5x5 CC	5x10 Reg	5x10 CC	10x10 Reg	10x10 CC	10x15 Reg	10x15 CC	10x20 Reg	10x20 CC	10x30 Reg	10x30 CC	Car Parking	RV Parking

All Stores List Continued

Page No: 16

		,,	×	Rate not ava	ilable for this u	nit type		Rate pre	viously availal	bie, but not cur		eu			
No Image Available Monday - S Sunday	4424 San M	ini Storage 5 ateo St, North L 09:00 AM Closed		89031	Drive Distance Drive Time Total Square Feet Rentable Square Footage Class Type Store Type Rate Volatility		Time 17.18 minutes Square Feet 60,740 sqft able Square Footage 57,703 sqft Type B E Type Self Storage		17.18 minutes Contactability 60,740 sqft Paid Search 57,703 sqft Search B Social Media Self Storage Website		Paid Search Search Social Media Website		Contactability Paid Search Search Social Media		
5x5 Reg	5x5 CC	5x10 Reg	5x10 CC	10x10 Reg	10x10 CC	10x15 Reg	10x15 CC	10x20 Reg	10x20 CC	10x30 Reg	10x30 CC	Car Parking	RV Parking		
/	~	~	×	×	Ø	Ø	Ø	~	Ø	×	Ø	×	~		
Monday - I Saturday Sunday	3155 W Ann		Vegas, NV 890 - 06:00 PM - 05:30 PM	31	Drive Distance Drive Time Total Square Form Rentable Square Class Type Store Type Rate Volatility		19.6 116 99,3 B	9 miles 51 minutes ,912 sqft 375 sqft 5 Storage and F	Parking	Marketing Scorecard Contactability Paid Search Search Social Media Website			58/100 8/11 15/35 7/15 7/14 21/25		
5x5 Reg	5x5 CC	5x10 Reg	5x10 CC	10x10 Reg	10x10 CC	10x15 Reg	10x15 CC	10x20 Reg	10x20 CC	10x30 Reg	10x30 CC	Car Parking	RV Parking		
<	~	×	Ø	×	✓	×	~	×	Ø	Ø	×	8	~		
Monday - Sunday	89084		North Las Veg - 06:00 PM - 03:00 PM	as, NV	Total Square For Rentable Square Class Type Store Type Rate Volatility		85,7 B	241 sqft 728 sqft ^c Storage		Contac Paid Se Search Social I Websit	earch Media		6/11 11/35 1/15 2/14 20/25		
NO INCY	5x5 CC	5x10 Reg	5x10 CC	10x10 Reg	10x10 CC	10x15 Reg	10x15 CC	10x20 Reg	10x20 CC	10x30 Reg	10x30 CC	Car Parking	RV Parking		
/	5x5 CC	5x10 Reg	5x10 CC	10x10 Reg	10x10 CC	10x15 Reg		10x20 Reg	10x20 CC	10x30 Reg	10x30 CC	Car Parking	RV Parking		
Monday - I Saturday Sunday	Shield Sto 4680 W Crai	orage - 4680 gg Rd, North Las	✓ W Craig Ro	✓ 5.68 miles			7.93 16.5 96,6 91,7 B	3 miles 53 minutes 530 sqft 798 sqft	~	~	eting Score	×			
Monday - I Saturday Sunday	Shield Sto 4680 W Crai	orage - 4680 g Rd, North Las 09:00 AM 09:00 AM	W Craig Ro Vegas, NV 89	✓ 5.68 miles	Drive Distance Drive Time Total Square For Rentable Square Class Type Store Type		7.93 16.5 96,6 91,7 B Self	3 miles 53 minutes 530 sqft 798 sqft	~	Mark Contac Paid Se Search Social I	eting Score	×	× 51/100 3/11 17/35 0/15 7/14 24/25		
Monday - I Saturday	Shield Str 4680 W Crai	orage - 4680 ig Rd, North Las 09:00 AM 09:00 AM Closed	W Craig Ro Vegas, NV 89 - 06:00 PM - 05:00 PM	5.68 miles 032	Drive Distance Drive Time Total Square Fr Rentable Squar Class Type Store Type Rate Volatility	eet re Footage	7.93 16.5 96,6 91,7 B Self 68%	3 miles 53 minutes 530 sqft 798 sqft	Parking	Mark Contac Paid Se Search Social I Websit	eting Score tability earch Media	×	51/100 3/11 17/35 0/15 7/14		
Monday - I Saturday Sunday	Shield Sto 4680 W Crai Friday 5x5 CC Life Stora 5714 Ferrell	orage - 4680 g Rd, North Las 09:00 AM 09:00 AM Closed 5x10 Reg y ge - North L St, North Las V 09:30 AM 09:00 AM	W Craig Rc Vegas, NV 89 - 06:00 PM - 05:00 PM 5x10 CC	1 5.68 miles 032 10x10 Reg	Drive Distance Drive Time Total Square Fr Rentable Squar Class Type Store Type Rate Volatility	eet re Footage	7.93 16.5 96,6 91,7 B Self 68% 10x15 CC	B miles 33 minutes 330 sqft 798 sqft 5 Storage and F 6 10x20 Reg W B miles 48 minutes 40 sqft 488 sqft 5 Storage and F	Parking 10x20 CC	Mark Contac Paid Se Search Social I Websit	eting Score tability earch Media e 10x30 CC x eting Score tability earch Media	× Car Parking	51/100 3/11 17/35 0/15 7/14 24/25		
Monday - I Saturday Sunday 5x5 Reg Monday - I Saturday	Shield Sto 4680 W Crai Friday 5x5 CC Life Stora 5714 Ferrell	orage - 4680 g Rd, North Las 09:00 AM 09:00 AM Closed 5x10 Reg y ge - North L St, North Las V 09:30 AM 09:00 AM	W Craig Rd Vegas, NV 89 - 06:00 PM - 05:00 PM 5x10 CC - as Vegas 5. egas, NV 8903 - 06:00 PM - 05:00 PM	1 5.68 miles 032 10x10 Reg	Drive Distance Drive Time Total Square Fr Rentable Squar Class Type Store Type Rate Volatility 10x10 CC Drive Distance Drive Time Total Square Fr Rentable Squar Class Type Store Type	eet re Footage	7.93 16.5 96,6 91,7 B Self 68% 10x15 CC	B miles 33 minutes 330 sqft 798 sqft 5 Storage and F 6 10x20 Reg W B miles 48 minutes 40 sqft 488 sqft 5 Storage and F	Parking 10x20 CC	Mark Contace Paid Se Search Social I Websit 10x30 Reg Mark Contace Paid Se Search Social I	eting Score tability earch Media e 10x30 CC x eting Score tability earch Media	× Car Parking	× 51/100 3/11 17/35 0/15 7/14 24/25 RV Parking × 50/100 11/11 5/35 6/15 7/14		

. tato urulli	able for this ur	0,00	× Rate not av		сурс	=, nate p		lable, but not c			<u></u>	pened within t	,
Monday - F Saturday Sunday	5.88 r 6751 N 5th	St, North Las V 10:00 AM	•		Drive Distance Drive Time Total Square Fore Rentable Square Class Type Store Type Rate Volatility		16.4 153 114 B	miles 43 minutes ,009 sqft ,757 sqft f Storage and F	Parking	Mark Contac Paid Se Search Social Websit	earch Media	ecard	39/100 6/11 5/35 0/15 7/14 21/25
5x5 Reg	5x5 CC	5x10 Reg	5x10 CC	10x10 Reg	10x10 CC	10x15 Reg	10x15 CC	10x20 Reg	10x20 CC	10x30 Reg	10x30 CC	Car Parking	RV Parking
~	~	~	~	~	~	~	~	×	~	×	×	Ø	~
		corage - Dee Springs Way, N			Drive Distance Drive Time Total Square Fore Rentable Square Class Type Store Type Rate Volatility		15.3 100 75,0 A	7 miles 81 minutes 1,000 sqft 000 sqft f Storage and F	Parking	Paid Search Search Social Media			50/100 6/11 12/35 2/15 7/14 23/25
5x5 Reg	5x5 CC	5x10 Reg	5x10 CC	10x10 Reg	10x10 CC	10x15 Reg	10x15 CC	10x20 Reg	10x20 CC	10x30 Reg	10x30 CC	Car Parking	RV Parking
Ø	~	Ø	~	Ø	~	Ø	~	Ø	~	~	~	×	×
Monday - F Saturday Sunday	2555 W Cer	09:00 AM		s, NV 89084	Drive Time Total Square Form Rentable Square Class Type Store Type Rate Volatility		99,; 84,; B	41 minutes 273 sqft 382 sqft f Storage		Contac Paid Se Search Social Websit	earch Media		8/11 5/35 4/15 7/14 24/25
5x5 Reg	5x5 CC	5x10 Reg	5x10 CC	10x10 Reg	10x10 CC	10x15 Reg	10x15 CC	10x20 Reg	10x20 CC	10x30 Reg	10x30 CC	Car Parking	RV Parking
×	~	×	~	×	~	Ø	~	Ø	Ø	Ø	×	×	×
No Image Available Friday Saturday Sunday	Vegas 6.3	n Rd, North Las 09:30 AM 08:30 AM	_		Drive Distance Drive Time Total Square For Rentable Square Class Type Store Type Rate Volatility		20.5 90,5 86,0 A	miles 55 minutes 571 sqft 042 sqft f Storage and F	Parking	Contactability Paid Search Search Social Media			65/100 8/11 24/35 3/15 7/14 23/25
5x5 Reg	5x5 CC	5x10 Reg	5x10 CC	10x10 Reg	10x10 CC	10x15 Reg	10x15 CC	10x20 Reg	10x20 CC	10x30 Reg	10x30 CC	Car Parking	RV Parking
~	~	~	~	~	~	~	~	~	×	~	×	×	×
	4475 W Ror	09:00 AM			Drive Distance Drive Time Total Square Form Rentable Square Class Type Store Type Rate Volatility		21.0 118 88,7 A	1 miles 68 minutes 3,350 sqft 762 sqft f Storage and F	^p arking		Media	ecard	48/100 11/11 5/35 4/15 7/14 21/25
Monday - F Saturday Sunday													
Saturday	5x5 CC	5x10 Reg	5x10 CC	10x10 Reg	10x10 CC	10x15 Reg	10x15 CC	10x20 Reg	10x20 CC	10x30 Reg	10x30 CC	Car Parking	RV Parking



StorTrack's Marketing Scorecard

The StorTrack Marketing Scorecard is a scoring mechanism for judging the activity and effectiveness of a Store's local marketing. This enables us to create a methodology for comparison and competitive insight.

The Scorecard is created by monitoring five different areas of a Store's marketing activities. StorTrack has created a weighted scoring process for each of these five categories. The category scores are what you see on the Marketing Scorecard page.

Website (25 Points)

The Website Content scoring is based on the availability of the below factors: Multiple pages, Navigation, Photos, Video, Map/Directions, Reviews/Testimonials	0-7 Score
Online Pricing for the store is based on the pricing data available online and the volatility.	0-7 Score
Online promotions is based on the promotion advertised for the unit types and on the Home page of the store website.	0-5 Score
The Metadata score is based on the search options available for finding a location, a sitemap, a search box to identify a specific page, etc.	0-3 Score
Direct booking engine is scored based on the website ability to complete an online rental/reservation.	0-3 Score

Search (Nonorganic) (35 points)

The score for the store is determined based on the order of the search result occurrence and the a results within the Advertisement content section on the first page of the search results. The scores are listed below based searching on the following platforms with the keywords "self-storage [city name]".

Additionally we check if the store is listed on an aggregator website like Sparefoot, SelfStorage.com, Storagefront, etc.

Buys Google Adwords	0-12 Score
Buys Bing Ads	0-8 Score
Buys Yelp Ads	0-5 Score
Buys YellowPages Ads	0-5 Score
Listed on aggregator	0-5 Score



Search (organic) (15 points)

The score for the store is determined based on the keywords "self-storage [city name]" and if store appears on the first page of the search results.

First Page on Google	0-4 Score
First Page on Bing	0-3 Score
First Page on Yelp	0-3 Score
First Page on YellowPages	0-3 Score
GoogleMaps	0-2 Score

Social Media (14 points)

The social media score is based on the availability of the company profile, location specific profile, and posts within the last week and last month.

Facebook	0-7 Score
Twitter	0-7 Score

Contactability (11 points)

This score is based on the ease and methods to contact the store.

Contact Form/Direct Phone Number	0-3 Score
24/7 Customer Support Center	0-3 Score
Chat Support on Website	0-2 Score
1-800/Toll Free Number	0-3 Score